

Finance and Budget Overview Spring 2016 Provost's Retreat January 8, 2016



# **University of South Carolina**

I. Financial Reporting & Analysis

– Fiscal Year 2015

- II. Budget Execution Fiscal Year 2016
- III. Budget Development Fiscal Year 2017



# **USC System Overview**

Flagship Institution - USC Columbia

### **Comprehensive Campuses**

USC Aiken USC Beaufort

USC Upstate

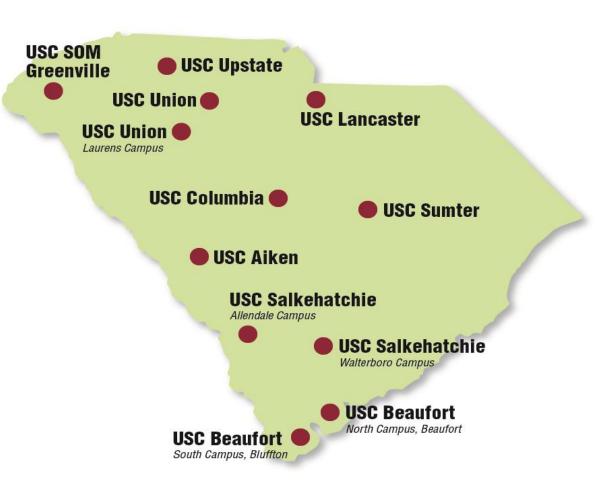
### Palmetto College

USC Lancaster USC Salkehatchie USC Sumter USC Union

### **School of Medicine**

Columbia Greenville





# **USC Finance Information**

**Budget Document** 

http://finplan.admin.sc.edu/budget/doc\_16/FY16\_FINAL\_BOT\_BudgetHO RIZONTAL.pdf

Capital Budget Document http://finplan.admin.sc.edu/budget/doc\_16/FY16\_Capital\_Budget\_Docum ent\_FINAL\_all\_horizontal.pdf

Comprehensive Annual Financial Report http://web.admin.sc.edu/fr/files/USCComprehensiveAnnualFinancia%20R eport-FY1415.pdf

Transparency Initiative http://spend.admin.sc.edu/

South Carolina State Budget http://www.scstatehouse.gov/budget.php



### **USC Finance Information**

### Leslie Brunelli Vice President for Finance & CFO Osborne 208

lesliebrunelli@sc.edu

777-1967



# **University of South Carolina**

- I. Financial Reporting & Analysis
  - Fiscal Year 2015



# **Statement of Net Position**

				In	Millions				
	Reclassified*							F	Restated**
	FY2011	<u> </u>	<u>-Y2012</u>	<u> </u>	<u> - Y2013</u>	ļ	FY2014	<u> </u>	<u>-Y2015</u>
Assets									
Current Assets	\$ 573.6	\$	642.1	\$	615.1	\$	595.1	\$	696.4
Capital Assets, net	1,075.1		1,120.7		1,176.9		1,261.2		1,320.5
Other Assets	116.2		125.0		125.1		117.0		115.7
Total Assets	1,764.9		1,887.8		1,917.1		1,973.3		2,132.6
Liabilities									
Current Liabilities	106.6		118.6		117.1		140.5		142.0
Noncurrent Liabilities	496.6		566.0		586.0		582.9		1,373.6
Total Liabilities	603.2		684.6		703.1		723.4		1,515.6
Net Position									
Net investment in capital assets	592.9		569.7		663.7		701.3		747.3
Restricted - nonexpendable	66.5		72.1		73.8		79.3		82.1
Restricted - expendable	140.7		200.3		125.0		137.6		129.8
Unrestricted	361.6		361.1		351.5		336.4		(333.5)
Total Net Position	\$ 1,161.7	\$	1,203.2	\$	1,214.0	\$	1,254.6	\$	625.7

\*Reclassified to conform to changes in accounting standards affecting net position classifications

\*\* Unrestricted Net Position was restated to reflect GASB 68 (Pension Liability)



# **Financial Performance Highlights**

### **GASB 68 – Pension Liability**

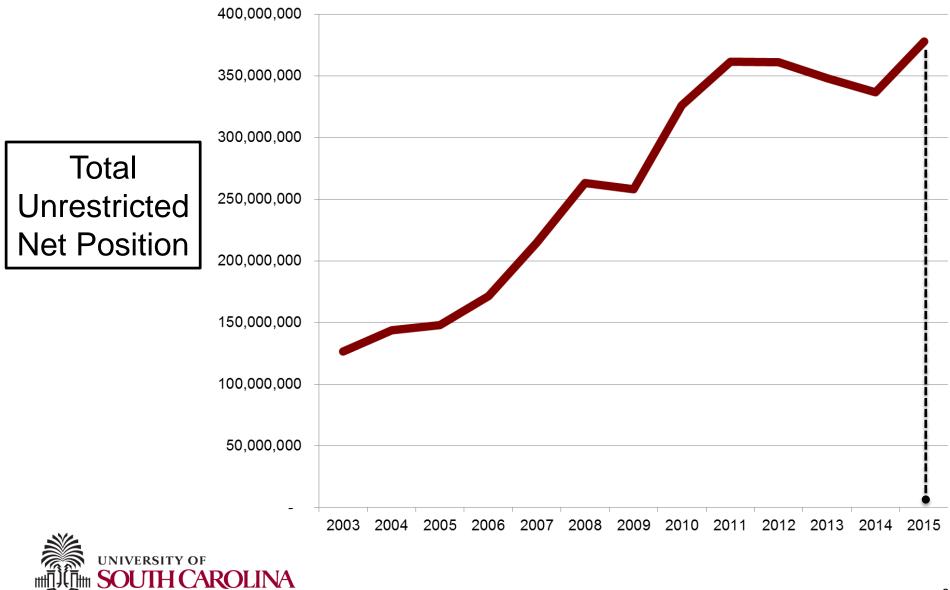
USC Columbia	564,064,830
USC Aiken	33,484,838
USC Beaufort	17,527,436
USC Upstate	60,252,285
USC Lancaster	14,909,140
USC Salkehatchie	9,030,591
USC Sumter	7,717,015
USC Union	4,391,072

USC System Total 71

711,377,207



# **Financial Performance Highlights**



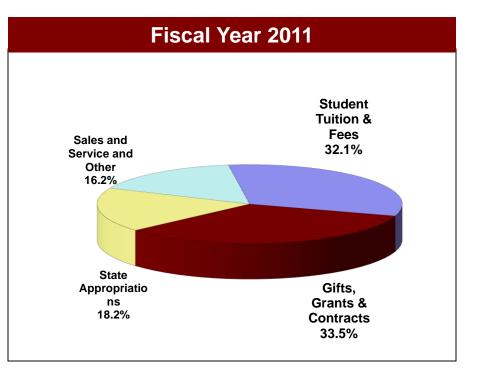
# **Operating Performance**

				In	Millions				
	FY2011	<u> </u>	FY2012	<u> </u>	FY2013	<u> </u>	FY2014	Ē	Y2015
Total Operating Revenues	\$ 742.5	\$	779.3	\$	801.2	\$	839.3	\$	904.2
Total Operating Expenses	915.0		960.6		1,017.2		1,072.1		1,125.6
Operating Loss	(172.5)		(181.3)		(216.0)		(232.8)		(221.4)
Nonoperating Revenues (Expenses)									
State Appropriations	124.6		118.3		136.4		144.3		147.5
Federal Grants	94.1		53.3		52.6		52.1		52.5
Gifts	38.0		38.4		43.9		46.4		45.5
Investment, Endowment & Other	10.0		14.0		5.9		20.1		35.1
Interest on Capital Asset Related Debt	(19.6)		(19.0)		(33.1)		(18.6)		(22.2)
Nonoperating Revenues (Expenses)	247.1		205.0		205.7		244.3		258.4
Income before other revenues, expenses									
& transfers	74.6		23.7		(10.3)		11.5		37.0
Other revenues, expenses and transfers	23.7		17.8		21.1		29.1		37.8
Increase in net assets	98.3		41.5		10.8		40.6		74.8
Net position, beginning of year *	1,063.4		1,161.7		1,203.2		1,214.0		550.9
Net position, end of year	\$ 1,161.7	\$	1,203.2	\$	1,214.0	\$	1,254.6	\$	625.7

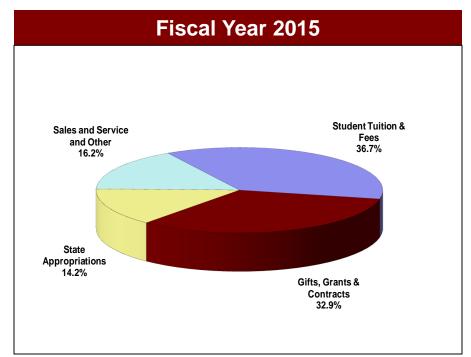
\*The FY2015 beginning Net Position was restated to reflect GASB 68 (Pension Liability)



### **Revenue Comparison**



In Millions	<u>FY2011</u>
Student Tuition & Fees, net	\$ 331.7
Gifts, Grants & Contracts	390.6
State Appropriations	126.7
Sales and Service and Other	185.6
Total Revenues	\$1,034.6

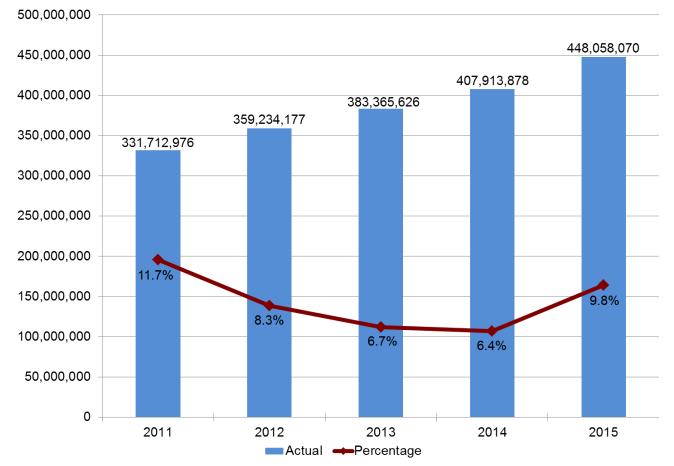


In Millions	<u>FY2015</u>
Student Tuition & Fees, net	\$ 448.0
Gifts, Grants & Contracts	389.1
State Appropriations	155.7
Sales and Service and Other	232.0
Total Revenues	\$ 1,224.8

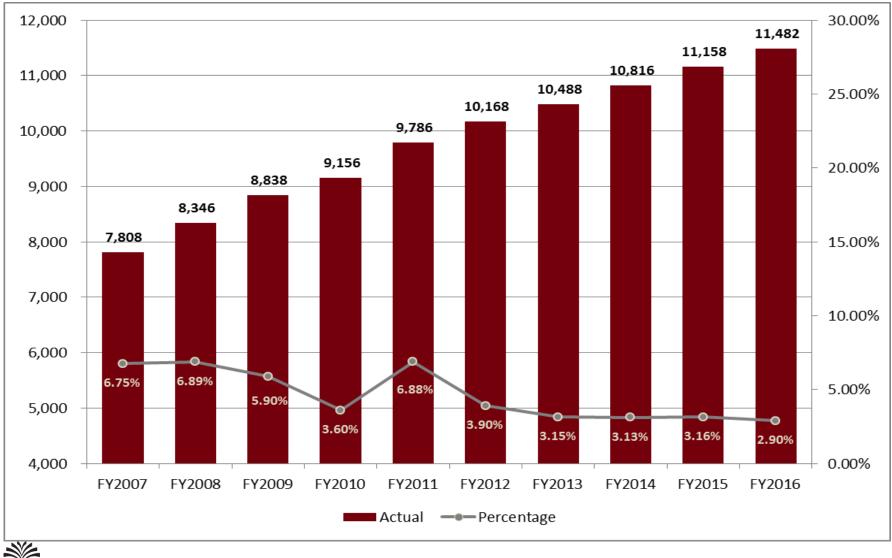


# **Financial Performance Highlights**

Net tuition and fee revenues have increased by approximately 35% since 2011 due to enrollment growth, an increase in non-resident enrollments, adjustments to abatements, as well as annual tuition increases.



### USC Columbia In-State Undergraduate Tuition & Required Fees



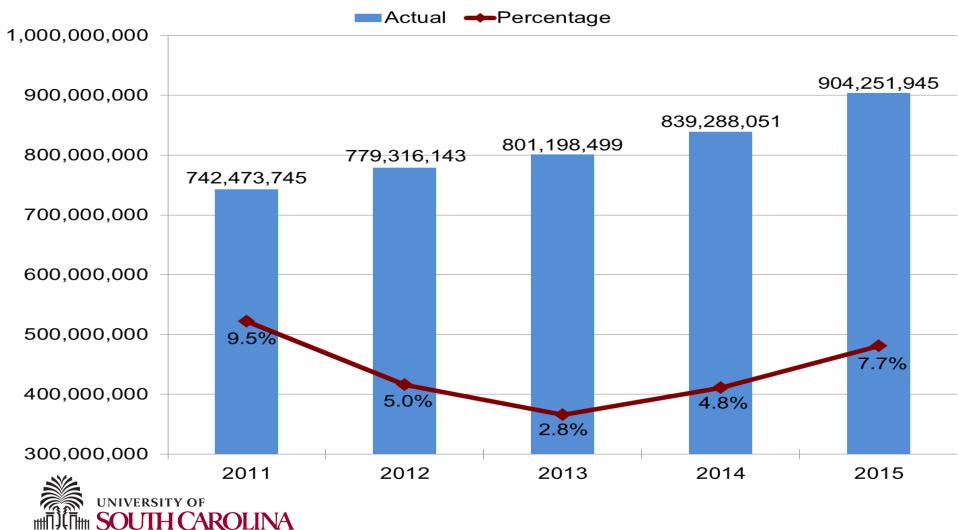
**UNIVERSITY OF** 

**SOUTH CAROLINA** 

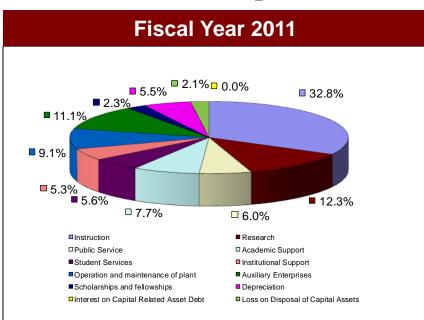


# **Financial Performance Highlights**

### **Total Operating Revenues**



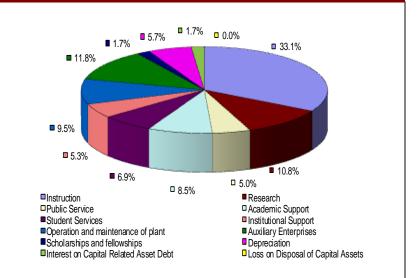
### **Expense Comparison**



FY2011
\$ 296.8
113.6
55.9
71.7
52.2
54.8
93.3
105.4
20.4
50.8
19.6
1.8
\$ 936.3



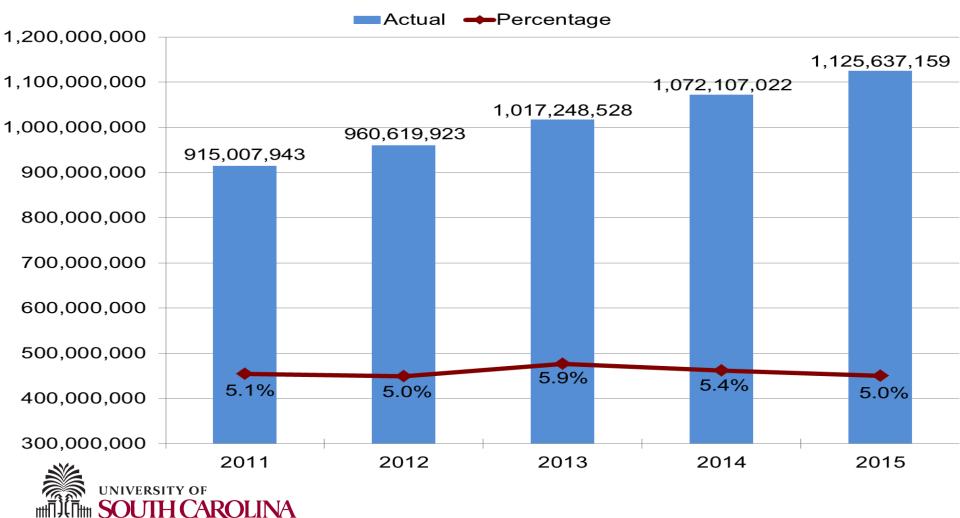
#### Fiscal Year 2015



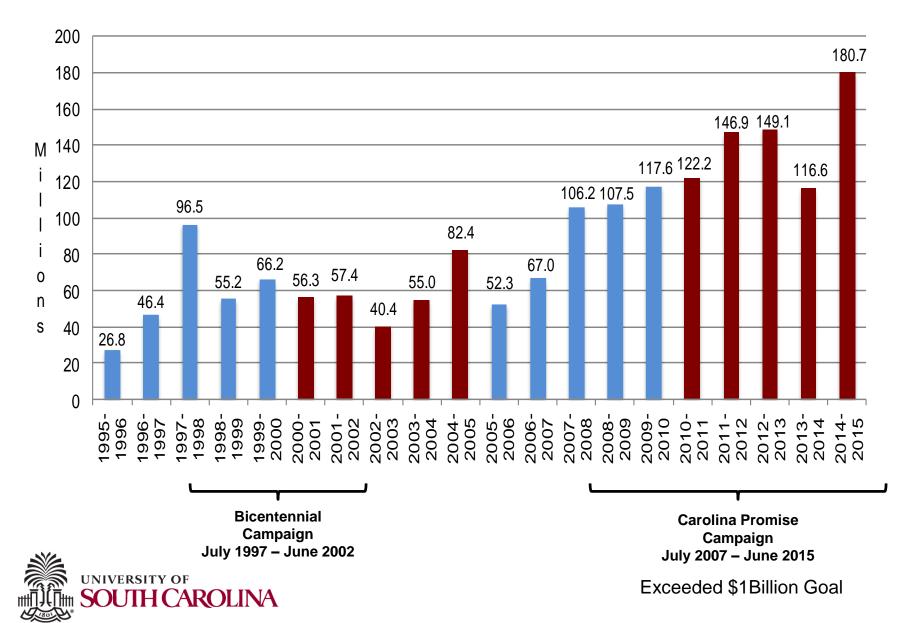
In Millions	FY2015
Instruction	\$ 372.0
Research	121.9
Public service	64.5
Academic support	96.0
Student services	72.6
Institutional support	71.0
Operation and maintenance of plant	104.4
Auxiliary enterprises	138.6
Scholarships and fellowships	18.2
Depreciation	66.4
Interest on capital related asset debt	22.2
Loss on disposal of capital assets	2.2
Total Expenses	\$ 1,150.0

# **Financial Performance Highlights**

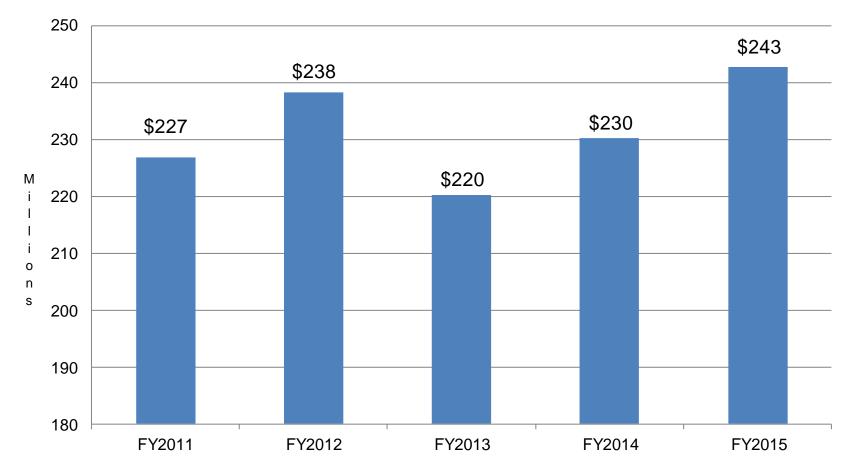
### **Total Operating Expenditures**



# **USC System Fundraising**



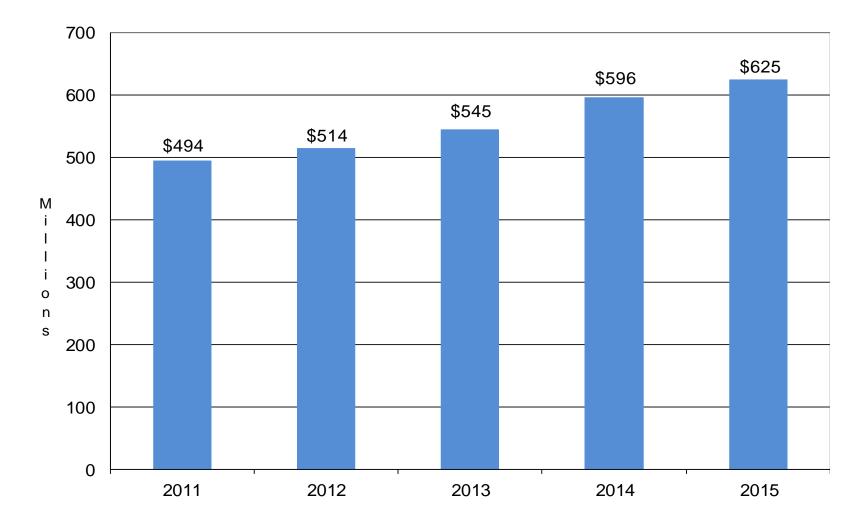
### **USC System - Grant Awards**



7.0% Five Year Increase



### **USC System - Endowment Assets**





# **University Component Units**

		End of Year			
Governmental Discretely Presented Component Units		Net	t Position		
South Carolina Research Foundation		\$	788,458		
School of Medicine Educational Trust			42,778,513		
Beaufort-Jasper Higher Education Commission			12,463,632		
Tot	al	\$	56,030,603		

	E	nd of Year
Non-Governmental Discretely Presented Component Units	Ν	Net Assets
University of South Carolina Development Foundation	\$	37,386,459
University of South Carolina Educational Foundation		432,534,450
University of South Carolina Business Partnership Foundation		65,341,293
Greater University of South Carolina Alumni Association		13,170,722
USC Upstate Foundation		10,033,756
USC Upstate Capital Development Foundation		6,704,957
Educational Foundation of the University of South Carolina Lancaster		13,301,254
Total	\$	578,472,891

Net Position/Assets as of June 30, 2015



# **Financial Performance Highlights**

Key financial actions in 2015:

 Implemented GASB 68
 Resolved GASB 61 – Component Units – System Campus Commissions
 Implemented the Affordable Care Act
 Completed Lease Termination Agreement for the Department of Justice



### **Bond Indebtedness by Campus**

Campus of Indebtedness		Amou	Int Outstanding
<u>Columbia</u>			
State Institution Bonds - Columbia		\$	131,150,000
State Institution Bonds - School of Medicine			3,650,000
Athletic Facilities Revenue Bonds			154,750,000
Revenue Bonds - Housing			145,000,000
Revenue Bonds - Parking			12,180,000
Revenue Bonds - Academic			61,945,000
	Subtotal		508,675,000
<u>Aiken Campus</u>			
State Institution Bonds		\$	7,975,000
Revenue Bonds - Housing			24,610,000
	Subtotal		32,585,000
Upstate Campus			
State Institution Bonds		\$	14,705,000
Revenue Bonds - Housing			31,925,609
Revenue Bonds - Bookstore			4,404,391
	Subtotal		51,035,000
Beaufort Campus			
State Institution Bonds		\$	2,304,000
<u>Sumter Campus</u>			
State Institution Bonds		\$	46,000
Total outstanding as of June 30, 2015		\$	594,645,000



UNIVERSITY OF

### **Historical Indebtedness by Campus**

	Amount Outstanding as of June 30							
Campus		2006		2010	2015			
Columbia	\$	184,785,000	\$	307,315,000	\$	508,675,000		
Aiken		20,980,000		41,180,000		32,585,000		
Beaufort		110,000		75,000		2,304,000		
Upstate		4,285,000		46,390,000		51,035,000		
Sumter		400,000		265,000		46,000		
Totals	\$2	210,560,000	\$3	395,225,000	\$	594,645,000		
		2005 2006				2011 2015		

	2005-2006	2009-2010	2014-2015
Total Fall Headcount Enrollment	39,329	43,100	48,167
Total FTE Enrollment	33,253	37,965	43,167
Total Current Funds Budget	\$ 826,903,082	\$1,063,815,892	\$1,338,209,368
Total Unrestricted Net Position	\$ 180,353,688	\$ 326,205,120	\$ 377,930,371



### Scheduled Debt Service Payments Fiscal Year 2016

		Principal	Interest	Total
State Institution Bonds (SIB)				
Columbia		9,730,000.00	5,410,126.65	15,140,126.65
School of Medicine		325,000.00	160,750.00	485,750.00
Aiken		675,000.00	354,300.43	1,029,300.43
Upstate		945,000.00	633,781.26	1,578,781.26
Beaufort		119,000.00	104,731.26	223,731.26
Sumter		46,000.00	2,300.00	48,300.00
	Subtotal	11,840,000.00	6,665,989.60	18,505,989.60
Revenue Bonds				
Columbia-Housing		4,550,000.00	6,825,431.26	11,375,431.26
Columbia-Parking		580,000.00	529,968.76	1,109,968.76
Columbia-Academic		1,945,000.00	3,017,550.00	4,962,550.00
Aiken-Housing		1,300,000.00	1,143,781.26	2,443,781.26
Upstate-Housing		1,220,214.38	1,467,638.54	2,687,852.92
Upstate-Bookstore		109,785.62	204,311.46	314,097.08
	Subtotal	9,705,000.00	13,188,681.28	22,893,681.28
Athletics Revenue Bonds				
Columbia		3,480,000.00	6,949,306.78	10,429,306.78
UNIVERSITY OF	TOTAL	25,025,000.00	26,803,977.66	51,828,977.66

**SOUTH CAROLINA** 

### **Financing Needs**

			Planned
State Institution Bonds		Amount	Issuance
Columbia - Old Law School Replacement		45,000,000	FY 2018
	subtotal	45,000,000	
			Planned
Revenue Bonds		Amount	Issuance
Columbia - Parking Master Plan		20,000,000	FY 2017
Columbia - Housing Master Plan		20,500,000	FY 2018
Columbia - Athletics Master Plan		52,405,000	FY 2018
	subtotal	92,905,000	
Total Estimated Additional Debt		<u>\$ 137,905,000</u>	

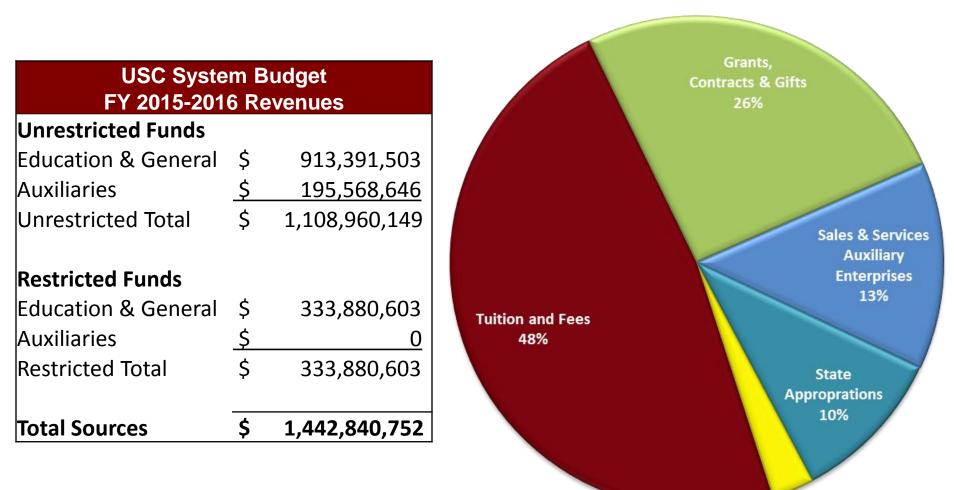


# **University of South Carolina**

II. Budget Execution – Fiscal Year 2016



# **USC System Total Current Funds**



Sales, Service Educational & Other Sources 3%



### Where the revenue comes from and what it covers 2015-16 Total Current Funds Revenue Budget – USC System - \$1.4 Billion

#### Operating Budget - "A" Funds (\$806,115,489)

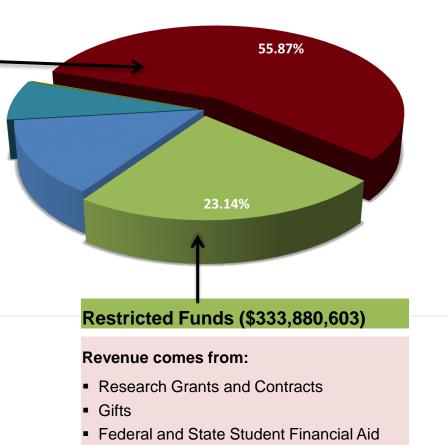
#### Revenue comes from:

- State appropriations
- Tuition and Fees (education & general portion)
- Unrestricted Grants, Contracts & Gifts
- Sales & Services and Other Sources

#### Pays for:

- Instruction
- Academic Support
- Student Services
- Physical Plant
- Administrative Support
- Scholarships

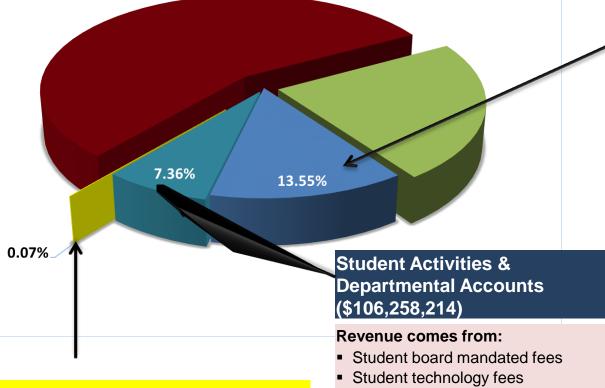




#### Pays for:

- Research
- Public Service
- Scholarships

### Where the revenue comes from and what it covers 2015-16 Total Current Funds Revenue Budget – USC System - \$1.4 Billion



- Indirect cost recoveries from grant activity
- Service charges

#### Pays for:

- Student Activities
- Technology support
- Research & Public Service
- Sponsored Award Management
- Contract & Grant Accounting

#### Auxiliaries (\$195,568,646)

#### Revenue comes from:

- Athletics
- Housing
- Student Health Center
- Parking
- Dining & Bookstore commissions

#### Pays for:

- Self-supporting units that pay <u>all</u> their expenses and receive no taxpayer support
- Scholarships
- Designated Fund activities

#### Designated Funds & Unrestricted Scholarships (\$1,017,800)

#### Revenue comes from:

- Vending commissions and similar
- Unrestricted gifts
- Portion of football ticket sales

#### Pays for:

- Scholarships
- Designated Fund activities

# **FY16 Conference Budget**

				ESTIMATED		
		FY2016	FINAL	NON-	STATE	FINAL
	RECURRING	APPROPRIATIONS	BUDGET -	RECURRING	APPROPRIATED	ADJUSTED
	FY2015 BASE	INCREASE	FY2016 BASE	OPERATING	PAY PACKAGE	FY2016
USC Columbia	99,070,671	2,000,000	101,070,671	930,000	0	102,000,671
USC SOM	13,793,878	208,409	14,002,287	0	0	14,002,287
TOTAL	112,864,549	2,208,409	115,072,958	930,000	0	116,002,958
USC Aiken	6,876,100	399,840	7,275,940	0	0	7,275,940
USC Beaufort	2,851,368	166,407	3,017,775	0	0	3,017,775
USC Upstate	9,560,247	560,743	10,120,990	0	0	10,120,990
USC Lancaster	1,654,369	254,525	1,908,894	0	0	1,908,894
USC Salkehatchie	1,392,257	93,915	1,486,172	0	0	1,486,172
USC Sumter	2,708,684	77,580	2,786,264	0	0	2,786,264
USC Union	658,186	46,990	705,176	0	0	705,176
USC SYSTEM						
TOTAL	\$138,565,760	\$3,808,409	\$142,374,169	\$930,000	\$0	\$143,304,169

State budget requires an \$800 per employee one-time bonus for employees earning less than \$100,000. USC Columbia allocated non-recurring funds from the Capital Reserve Fund of \$930,000 for the Honors College for equipment. Capital Project funding totals \$11,497,162 for the USC System. Higher Education Efficiency, Effectiveness and Accountability non-recurring funds for FY14 were moved to deferred maintenance as \$1,136,760 of these funds. Many of the House adopted regulatory provisos were deleted.



### What about the Lottery?

The South Carolina Education Lottery provides funds to South Carolina students based on merit for use at public and private institutions in the state.

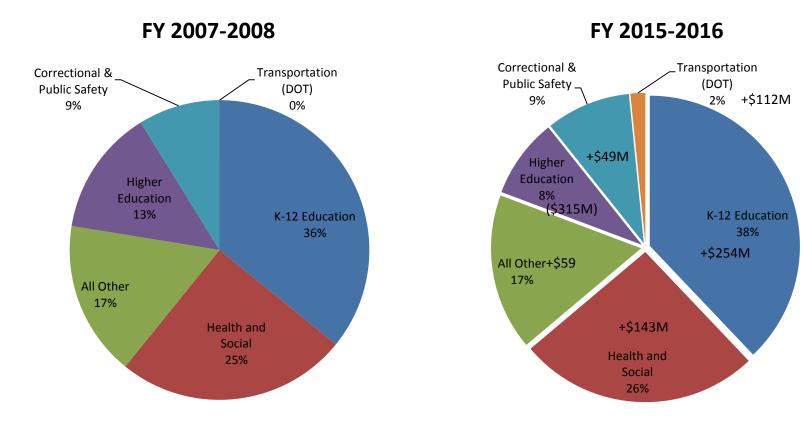






### Where is the Money Spent? Pre and Post Great Recession

South Carolina - General Funds



Total: \$6.743 Billion

# **University of South Carolina**

### III. Budget Development – Fiscal Year 2017



# FY2017 Budget Development

- July 2015: USC Year End closeout process
- August:Preliminary University revenue & expenditure estimates for FY2015<br/>Certification of state non-recurring funds and lottery funding available for<br/>FY2016August:FY2016
- August/Sept: Development of Legislative agenda
- September 10: President's State of the University
- September: Agency Accountability Report due to State
- September: Distribution of University Carryforward, pay package/fringe and BOT initiatives
- October 1: University financial statement draft due to State Comptroller General
- October TBD: FY2017 Governor's Budget request and state line-item due Board of Trustees - receipt of FY2015 financial statements and presentation of
- October 16: year-end budget variance and financial performance
- November: Legislative pre-filing period begins

Financial Reporting Dates

BOT Quarterly Reports - 7/1-9/30; 1/31-3/31

Mid Year Review – All University Funds – 12/31/2015

Year End Review – All University Funds - 6/30/2016

Fall Review – Columbia "A" Funds – 10/31/2015

Spring Review – Columbia "A" Funds – 2/28/2016



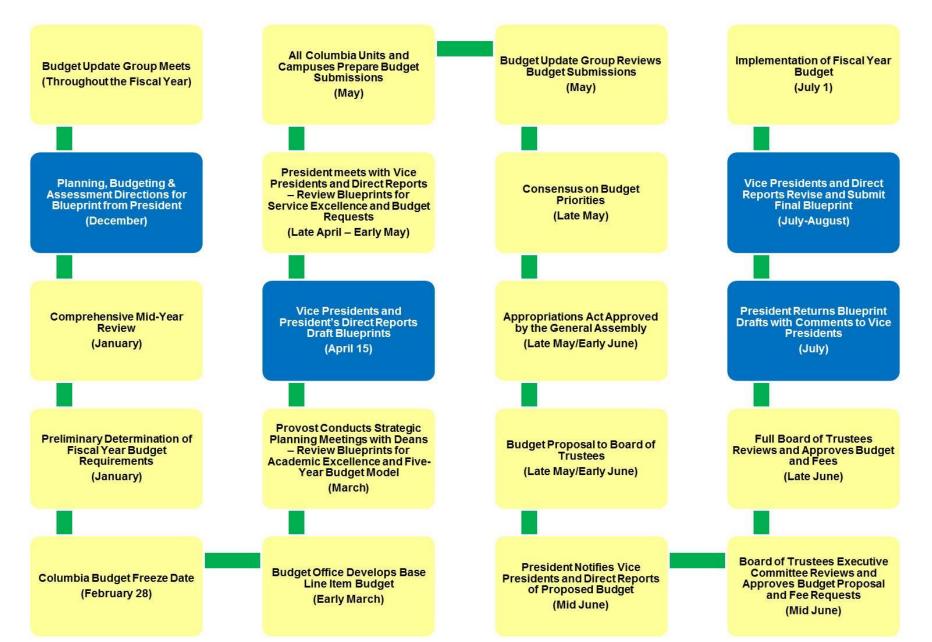
# FY2017 Budget Development

January 2016: Call for Academic Unit Blueprint development

- January 4: Preliminary revenue & expenditure estimates and full mid-year review for BOT
- January 12: General Assembly convenes
- January 20: President presents budget request to House Ways & Means
- February: House Ways & Means budget development
- March: House budget final
- March: President presents budget request to Senate Finance
- March: Call for Service Unit Blueprint development
- April: Provost meets with all academic units
- April: President meets with all direct reports
- April-May: Senate Finance Budget development
- May: USC internal budget development
- May: Senate budget final
- Late May: Committee/Consensus Budget approved by the General Assembly
- May/June: General Assembly addresses vetoes
- June 2: Sine Die
- Early June: BOT reviews budget proposal
- June 24: Executive Committee and Full Board considers recommended University budget
- July 1: FY2017 Budget becomes effective



### **Internal Budget Process**



# External Budget Development & Execution

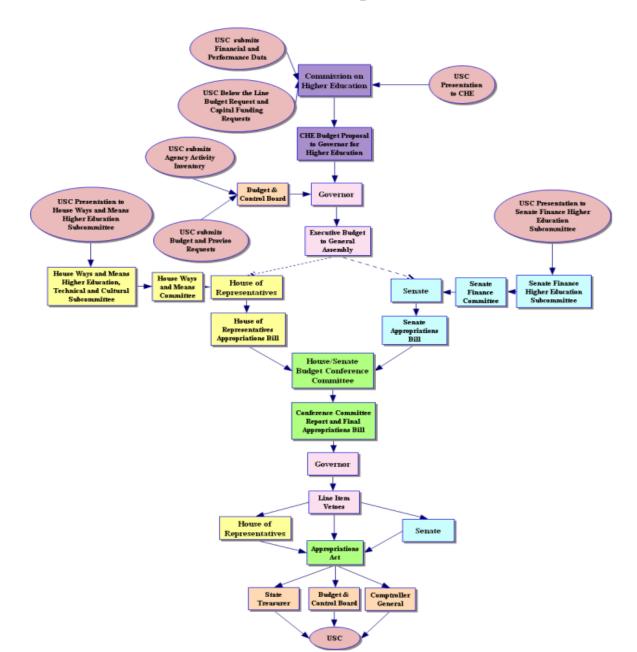
### **Budget Development**

- Commission on Higher Education
- ≻Governor
- General Assembly
- **Budget Execution** 
  - Budget & Control Board
  - State Treasurer
  - Comptroller General






### **External Budget Process**



### **External Budget Process**



Governor's Executive Budget House Ways & Means Budget House Budget Senate Finance Budget Senate Budget **Conference Committee Budget JNIVERSITY OF** CAROLINA



# **State Budget Outlook**

	Recurring	Non-Recurring
	Funds	Funds
FY 2015-16		
Capital Reserve Fund		131,047,797
Contingency Reserve Fund		86,750,797
BEA Revenue Estimate Adjustment		239,798,000
Total Projected Non-Recurring Funds		457,596,594

FY 2016-17		
General Fund Revenue Available for Appropriation*	766,547,158	
(Incremental Increase Over Appropriation Base)		
Projected New EIA Revenue	54,986,750	
Projected New Lottery Funds	20,375,000	
(Total Available FY2016-17 Lottery Funds - \$341,300,000)		
Total Projected Recurring Funds	841,908,908	
Total Unobligated Funds Available in FY 2016-17	\$1,299,505,502	
(Includes recurring and non-recurring funding sources)		



# Challenges for 2016 and beyond:

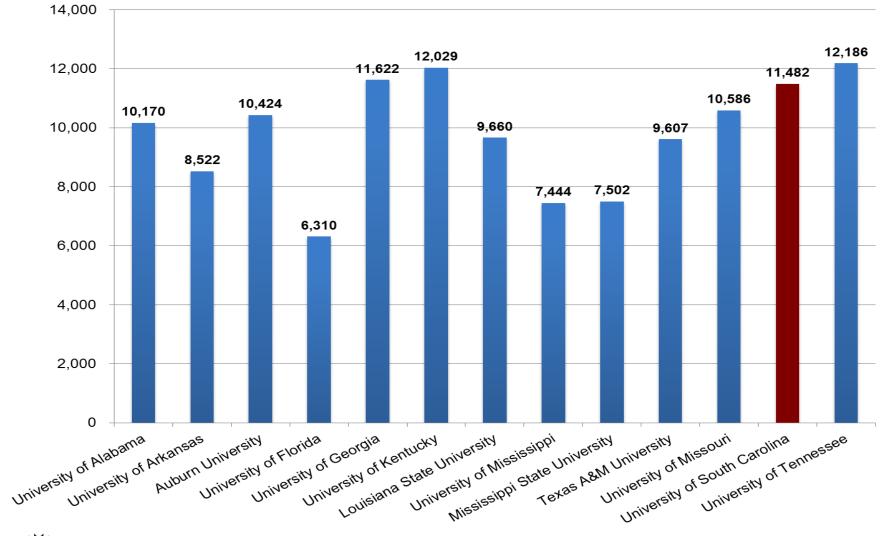
- Stabilizing OneCarolina and Implementing the remaining modules
- Balancing Enrollment and Net Tuition Revenue
- Controlling Costs
- Identifying Alternative Revenues
- Managing System Campus Enrollment
  Evaluating ongoing and new Operating and Capital Needs



# 

### UNIVERSITY OF SOUTH CAROLINA

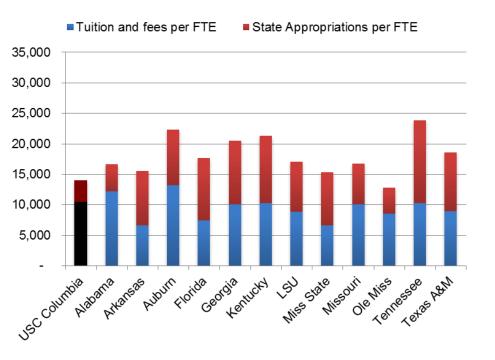
### FY2016 Tuition and Required Fee Comparison Public SEC Schools





### **Tuition and State Appropriation per Student**

#### SEC Comparison



#### **Peer & Peer Aspirant Comparison**

